

SUPERMICE TWIN SELVERS

Up to 4 PCI-E SSDs · Four or Two Hot-Pluggable Nodes in 2U

New Generation TwinPro™ Systems · SAS 3.0 (12Gbps) · Up to 12 HDDs/Node · FDR(56Gbps)/QDR InfiniBand · 1TB DDR3 up to 1866 MHz in 16 DIMMs · Redundant Platinum Level Power Supplies



Four or two hot-pluggable systems (nodes) in a 2U form factor. Each node supports the following:

- Dual Intel® Xeon® processor E5-2600 and E5-2600 v2 product families; QPI up to 8GT/s
- Up to 1TB ECC DDR3 up to 1866MHz memory in 16 DIMM slots
- 1 PCI-E 3.0 x16 slot; 1 PCI-E 3.0 x8 slot (TwinPro™)
- LSI 3008/3108 controller for 8x 12Gbps SAS 3.0 ports
- Intel® C606 controller for 6x SATA3/2 ports
- Dual Intel® X540 10GBase-T (-T versions); or, Intel® i350 dual port Gigabit Ethernet
- 12x (TwinPro) or 6x (TwinPro²) hot-swap 2.5" HDD bays
- Onboard FDR/QDR InfiniBand
- 2000W/1280W Redundant Platinum Level (94%) power supplies
- IPMI 2.0 + KVM with dedicated LAN
- SATA-DOM support









Twin Servers


Up to 4 PCI-E SSDs · Up to 12 HDDs/Node in 2U · Up to 1TB DDR3-1866 MHz in 16 DIMMs

Redundant Platinum Level Power Supplies · FDR(56Gbps)/QDR InfiniBand · SAS 3.0 (12Gbps)

TwinPro²/2U Twin²

TwinPro / 2U Twin

1U Twin[™]



High-Density, High-Efficiency, and Cost-Effective Twin Servers For HPC, Data Centers, and Cloud Computing









Supermicro evolves its patented Twin Technology offering the world's most advanced and complete HPC and Data Center solutions. Performance enhancements over previous generations for these DP Twin servers and serverboards include extra memory capacity up to 1TB of Reg. ECC DDR3-1866 MHz memory in 16 DIMM sockets, the option of either SATA 3.0 or SAS 2.0 (6Gbps) HDDs, Connect-X3 InfiniBand FDR(56Gbps)/QDR(40Gbps) InfiniBand ports with QSFP connector, PCI-E 3.0 Technology, and LSI* 2008/3008 controller with software RAID (-70 SKUs); LSI* 2108/3108 controller with hardware RAID (-71 SKUs); LSI* 2208 controller with hardware RAID (-72 SKUs), upgraded high-performance fans with highly effective cooling architecture, and Redundant Platinum Level power supplies. With enhanced power efficiency, high density, and optimized performance, these Twin SuperServer systems can significantly improve Data Center TCO (Total Cost of Operation). Based on the Intel* Xeon* Processor E5-2600 and E5-2600 v2 product families, these feature rich, high performance Twin servers are the best choices for Mission Critical HPC, Hosting, Cloud, Big Data, and Data Center applications.



New!

2U TwinPro²™ New Generation Twin System

12Gbps SAS 3.0 · 4 Nodes in 1U · Up to 6x 2.5" HDDs per Node Up to 1TB DDR3-1866 MHz in 16 DIMMs · Redundant Platinum Level Power Supplies









SYS-2027PR-HT/C0/C1(T)R (TwinPro²)

	24x 2.5" SAS/SATA drives	
MODEL	SYS-2027PR-HT(T)R	SYS-202PTR-HC0(T)R SYS-2027PR-HC1(T)R
Processor	Quad set of Dual Intel Xeon Processor E5-2600 and E5-2600 v2 product families, up to 8 core processors; Socket R (LGA 2011) supported; QPI up to 8.0GT/s; CPU support up to 135W TDP	Quad set of Dual Intel Xeon Processor E5-2600 and E5-2600 v2 product families, up to 8 core processors; Socket R (LGA 2011) supported; QPI up to 8.0GT/s; CPU support up to 135W TDP
Server board	SUPER●® X9DRT-P	SUPER® X9DRT-P
Chipset	Intel® C606 chipset	Intel® C606 chipset
Memory	Quad set of up to 1TB ECC LRDIMM, 512GB ECC RDIMM, or 128GB ECC/ non-ECC UDIMM; DDR3 up to 1866MHz, in 16 DIMM slots	Quad set of up to 1TB ECC LRDIMM, 512GB ECC RDIMM, or 128GB ECC/non- ECC UDIMM; DDR3 up to 1866MHz, in 16 DIMM slots
Expansion Slots	Quad set of low-profile PCI-E x16	Quad set of low-profile PCI-E x16
Onboard RAID	Quad set of Intel® C606 AHCI controller for 2 SATA3 (6Gbps) and 4 SATA2 ports; RAID 0,1,10	Quad set of Intel® C606 AHCI controller for 2 SATA3 (6Gbps) and 4 SATA2 ports; RAID 0,1,10 -HC0(T)R+: Quad set of LSI® 3008 12Gbps SAS 3.0 controller; RAID 0,1,10 -HC1(T)R+: Quad set of LSI® 3108 12Gbps SAS 3.0 controller; RAID 0,1,5,6,10,50
Networking	Quad set of Dual LAN with Intel® i350 Gigabit Ethernet controller Quad set of Dual 10G Base-T with Intel X540 (for -T version)	Quad set of Dual LAN with Intel® i350 Gigabit Ethernet controller Quad set of Dual 10G Base-T with Intel X540 (for -T version)
VGA	Quad set of Matrox® G200eW	Quad set of Matrox® G200eW
Manageability	Quad set of IPMI 2.0 + KVM with dedicated LAN, SuperDoctor®, Watch Dog	Quad set of IPMI 2.0 + KVM with dedicated LAN, SuperDoctor®, Watch Dog
Drive Bays	Quad set of 6x 2.5" hot-swap SATA drive bays	Quad set of 6x 2.5" hot-swap SAS3/SATA drive bays
Power Supply	2000W Redundant Platinum Level high-efficiency power supplies with I ² C & PMBus	2000W Redundant Platinum Level high-efficiency power supplies with I ² C & PMBus
Cooling System	4x 8cm heavy duty PWM fans with air shroud with optimal fan speed control	4x 8cm heavy duty PWM fans with air shroud with optimal fan speed control
Form Factor	2U Rackmount 438 x 88 x 724mm (17.25" x 3.47" x 28.5")	2U Rackmount 438 x 88 x 724mm (17.25" x 3.47" x 28.5")

* Please contact your Supermicro sales representative for additional details



2U Twin²™


4 Nodes in 2U · Up to 6x 2.5" HDDs per Node · Up to 1TB DDR3-1866 MHz in 16 DIMMs **Redundant Platinum Level Power Supplies**













SYS-2027TR-H+ series 24x 2.5" SAS/SATA drives



SYS-6027TR-H+ series 12x 3.5" SAS/SATA drives

MODEL	SYS-2027TR-H70RF+ SYS-2027TR-H71RF+ SYS-2027TR-H72RF+ SYS-2027TR-HTRF+	
Processor	Quad set of Dual Intel® Xeon® Processor E5-2600 and E5-2600 v2 product families with QPI up to 8GT/s	Quad s produc
Server board	SUPER●° X9DRT-HF+	SUPER
Chipset	Intel® C602 chipset	Intel® C
Memory	Quad set of up to 1TB ECC LRDIMM, 512GB ECC RDIMM, or 128GB ECC/non-ECC UDIMM; DDR3 up to 1866MHz, in 16 DIMM slots	Quad s ECC/no
Expansion Slots	Quad set of Micro low-profile PCI-E x8	Quad s
Onboard RAID	Quad set of Intel® C602 controller for 2 SATA3 (6Gbps) and 4 SATA2 ports; RAID 0,1,5,10 -H72: Quad set of LSI® 2208 6Gbps SAS2 controller; RAID 0,1,5,6,10,50 -H71: Quad set of LSI® 2108 6-port 6Gbps SAS2 controller; RAID 0,1,5,6,10,50 -H70: Quad set of LSI® 2008 8-port 6Gbps SAS2 controller; RAID 0,1,10	Quad s ports; RAID 0, -H71: Q -H70: T
Networking	Quad set of Dual LAN with Intel® i350 Gigabit Ethernet controller; Optional Micro-LP card for FDR/QDR InfiniBand AOC-CIBF-m1, AOC-CIBQ-m1 or for 10G SFP+ AOC-CTG-i15 / AOC-CTG-i25 (dual port)	Quad s Option CIBQ-n
VGA	Quad set of Matrox® G200eW	Quad s
Manageability	Quad set of IPMI 2.0 + KVM with dedicated LAN, SuperDoctor®, Watch Dog	Quad s Watch
Drive Bays	Quad set of 6x 2.5" hot-swap SAS2/SATA drive bays	Quad s
Power Supply	1620W Redundant Platinum Level high-efficiency power supplies with I ² C & PMBus	1620W with I ² C
Cooling System	Quad set of 2x 80mm heavy duty fans with air shroud & PWM fan speed control	4x 8cm control
Form Factor	4U Rackmount 448mm W x 177mm H x 737mm D (17.63" W x 6.96" H x 29" D)	2U Rac 438 x 8

* Please contact your Supermicro sales representative for additional details

SYS-6027TR-H70RF+
SYS-6027TR-H71RF+
CVC COOTED LITTE

set of Dual Intel® Xeon® Processor E5-2600 and E5-2600 v2 ct families with QPI up to 8GT/s

R●® X9DRT-HF+

C602 chipset

set of up to 1TB ECC LRDIMM, 512GB ECC RDIMM, or 128GB on-ECC UDIMM; DDR3 up to 1866MHz, in 16 DIMM slots

set of Micro low-profile PCI-E x16

set of Intel® C602 controller for 2 SATA3 (6Gbps) and 1 SATA2

Quad set of LSI® 2108 3-port 6Gbps SAS2 controller; RAID 0,1,5 Twin set of LSI® 2008 3-port 6Gbps SAS2 controller; RAID 0,1

set of Dual LAN with Intel® i350 Gigabit Ethernet controller; nal Micro-LP card for FDR/QDR InfiniBand AOC-CIBF-m1, AOCm1 or for 10G SFP+ AOC-CTG-i1S / AOC-CTG-i2S (dual port)

set of Matrox® G200eW

set of IPMI 2.0 + KVM with dedicated LAN, SuperDoctor®,

set of 3x 3.5" hot-swap SAS2/SATA drive bays

V Redundant Platinum Level high-efficiency power supplies ²C & PMBus

m heavy duty PWM fans with air shroud with optimal fan speed

ckmount

88 x 679mm (17.25" x 3.47" x 26.75")



2U Twin²™


4 Nodes in 2U \cdot Up to 3x 3.5" or 6x 2.5" HDDs per Node \cdot Up to 512GB DDR3-1866 MHz in 8 DIMMs 1620W Redundant Platinum Level Power Supplies













4x 8cm heavy duty PWM fans with air shroud with optimal fan speed

* Please contact your Supermicro sales representative for additional details



4x 8cm heavy duty PWM fans with air shroud with optimal fan speed

2U Rackmount

438 x 88 x 679mm (17.25" x 3.47" x 26.75")

	SYS-2027TR-H series	SYS-6027TR-H series
	24x 2.5" SAS/SATA drives	12x 3.5" SAS/SATA drives
MODEL	SuperServer* SYS-2027TR-H(T/70/71/72)RF SYS-2027TR-H(T/70/71/72)QRF SYS-2027TR-H(T/70/71/72)FRF	SuperServer* SYS-6027TR-H(T/70/71)RF SYS-6027TR-H(T/70/71)QRF SYS-6027TR-H(T/70/71)FRF
Processor	Quad set of Dual Intel® Xeon® Processor E5-2600 and E5-2600 v2 product families with QPI up to 8GT/s	Quad set of Dual Intel® Xeon® Processor E5-2600 and E5-2600 v2 product families with QPI up to 8GT/s
Server board	-H(T/70/71/72)RF: SUPER●® X9DRT-HF -H(T/70/71/72)QRF: SUPER●® X9DRT-HIBQF -H(T/70/71/72)FRF: SUPER●® X9DRT-HIBFF	-H(70/71)TRF: SUPER●° X9DRT-HF -H(70/71)QRF: SUPER●° X9DRT-HIBQF -H(70/71)FRF: SUPER●° X9DRT-HIBFF
Chipset	Intel® C602 chipset	Intel® C602 chipset
Memory	Quad set of up to 512GB ECC LRDIMM, 256GB ECC RDIMM, or 64GB ECC/non-ECC UDIMM; DDR3 up to 1866MHz, in 8 DIMM slots	Quad set of up to 512GB ECC LRDIMM, 256GB ECC RDIMM, or 64GB ECC/ non-ECC UDIMM; DDR3 up to 1866MHz, in 8 DIMM slots
Expansion Slots	Quad set of 1 PCI-E 3.0 x16 via riser card (low-profile)	Quad set of 1 PCI-E 3.0 x16 via riser card (low-profile)
Onboard RAID	Quad set of Intel® C602 controller for 2 SATA3 (6Gbps), 4 SATA2, and 1 SATA DOM (3Gbps) ports; RAID 0,1,5,10 -H72 SKU: Quad set of LSI® 2208 6-port 6Gbps SAS2 controller; RAID 0,1,5,6,10,50 -H71 SKU: Quad set of LSI® 2108, 6-port 6Gbps SAS2 controller; RAID 0,1,5,6,10,50 -H70 SKU: Quad set of LSI® 2008, 6-port 6Gbps SAS2 controller; RAID 0,1,10 with optional key for RAID 5	Quad set of Intel® C602 controller for 2 SATA3 (6Gbps), 1 SATA2, and 1 SATA DOM (3Gbps) ports; RAID 0,1,5 -H71 SKU: Quad set of LSI® 2108, 3-port 6Gbps SAS2 controller; RAID 0,1,5 -H70 SKU: Quad set of LSI® 2008, 3-port 6Gbps SAS2 controller; RAID 0,1
Networking	Quad set of Dual LAN with Intel® i350 Gigabit Ethernet controller QRF SKU: Quad set of Mellanox ConnectX QDR 40Gbps InfiniBand w/ QSFP connector FRF SKU: Quad set of Mellanox ConnectX FDR 56Gbps InfiniBand w/ QSFP connector	Quad set of Dual LAN with Intel® i350 Gigabit Ethernet controller QRF SKU: Quad set of Mellanox ConnectX QDR 40Gbps InfiniBand w/QSFP connector FRF SKU: Quad set of Mellanox ConnectX FDR 56Gbps InfiniBand w/QSFP connector
VGA	Quad set of Matrox® G200eW	Quad set of Matrox® G200eW
Manageability	Quad set of IPMI 2.0 + KVM with dedicated LAN, SuperDoctor®, Watch Dog	Quad set of IPMI 2.0 + KVM with dedicated LAN, SuperDoctor®, Watch Dog
Drive Bays	Quad set of 6x 2.5" hot-swap SAS2/SATA drive bays	Quad set of 3x 3.5" hot-swap SAS2/SATA drive bays
Power Supply	1620W Redundant Platinum Level high-efficiency power supplies with I ² C & PMBus	1620W Redundant Platinum Level high-efficiency power supplies with I ² C & PMBus

2U Rackmount

438 x 88 x 679mm (17.25" x 3.47" x 26.75")

Cooling System

Form Factor





2U TwinPro New Generation Twin System

12Gbps SAS 3.0 · 2 Nodes in 2U · Up to 12x 2.5" HDDs per Node

Up to 1TB DDR3-1866 MHz in 16 DIMMs · 1280W Redundant Platinum Level Power Supplies













SYS-2027PR-DT/C0/C1(T)R (TwinPro)

24x 2.5" SAS/SATA drives

MODEL	SYS-2027PR-DT(T)R	SYS-2027PR-DC0(T)R SYS-2027PR-DC1(T)R
Processor	Twin set of Dual Intel Xeon Processor E5-2600 and E5-2600 v2 product families , up to 8 core processors; Socket R (LGA 2011) supported; QPI up to 8.0GT/s; CPU support up to 135W TDP	Twin set of Dual Intel Xeon Processor E5-2600 and E5-2600 v2 product families , up to 8 core processors; Socket R (LGA 2011) supported; QPI up to 8.0GT/s; CPU support up to 135W TDP
Server board	SUPER® X9DRT-P	SUPER●° X9DRT-P
Chipset	Intel® C606 chipset	Intel® C606 chipset
Memory	Twin set of up to 1TB ECC LRDIMM, 512GB ECC RDIMM, or 128GB ECC/non-ECC UDIMM; DDR3 up to 1866MHz, in 16 DIMM slots	Twin set of up to 1TB ECC LRDIMM, 512GB ECC RDIMM, or 128GB ECC/non-ECC UDIMM; DDR3 up to 1866MHz, in 16 DIMM slots
Expansion Slots	Twin set of 1 PCI-E 3.0 x16 1 PCI-E-3.0 x8	Twin set of 1 PCI-E 3.0 x16 1 PCI-E-3.0 x8
Onboard RAID	Twin set of Intel C606 AHCI controller for 2 SATA3 (6Gbps) and 4 SATA2 ports; RAID 0,1,10; Intel C606 SCU controller for 3 SATA2 (3Gbps)	Twin set of Intel C606 AHCI controller for 2 SATA3 (6Gbps) and 4 SATA2 ports; RAID 0,1,10; Intel C606 SCU controller for 3 SATA2 (3Gbps) -HC0(T)R: Twin set of LSI 3008 12Gbps SAS 3.0 controller (8 ports) + 4 SATA 3; RAID 0,1,10 -HC1(T)R: Twin set of LSI 3108 12Gbps SAS 3.0 controller (8 ports) + 4 SATA 3; RAID 0,1,5,6,10,50
Networking	Twin set of Dual LAN with Intel i350 Gigabit Ethernet controller Twin set of Dual 10G Base-T with Intel X540 (for -T version)	Twin set of Dual LAN with Intel i350 Gigabit Ethernet controller Twin set of Dual 10G Base-T with Intel X540 (for -T version)
VGA	Twin set of Matrox® G200eW	Twin set of Matrox® G200eW
Manageability	Twin set of IPMI 2.0 + KVM with dedicated LAN, SuperDoctor®, Watch Dog	Twin set of IPMI 2.0 + KVM with dedicated LAN, SuperDoctor®, Watch Dog
Drive Bays	Twin set of up to 12x2.5" hot-swap SATA drive bays	Twin set of up to 12x2.5" hot-swap SAS3/SATA drive bays
Power Supply	1280W Redundant Platinum Level Digital high-efficiency power with I ² C & PMBus	1280W Redundant Platinum Level Digital high-efficiency power with I ² C & PMBus
Cooling System	4x 8cm heavy duty PWM fans with air shroud with optimal fan speed control.	4x 8cm heavy duty PWM fans with air shroud with optimal fan speed control.
Form Factor	2U Rackmount 438 x 88 x 724mm (17.25" x 3.47" x 28.5")	2U Rackmount 438 x 88 x 724mm (17.25" x 3.47" x 28.5")
	* Please contact your Supermicro sales representative for additional details	



2U Twin™

2 Nodes in 2U · Up to 12x 2.5" HDDs per Node, Up to 1TB DDR3-1866 MHz in 16 DIMMs 1280W Redundant Platinum Level Power Supplies

2U Twin™

DCO Twin, Datacenter Optimized 2 Nodes in 2U · Up to 6x 3.5" HDDs per Node 1280W Redundant Platinum Level Power Supplies



SYS-2027TR-D+ series 24x 2.5" SAS/SATA drives SYS-6027TR-D+ series 12x 3.5" SAS/SATA drives

	2 1X 2.5 5/15/5/17 (diffee)	12.12.12.12.12.12.12.12.12.12.12.12.12.1
MODEL	SuperServer [®] SYS-2027TR-D70RF+	SuperServer* SYS-6027TR-DTRL SYS-6027TR-D70RL SYS-6027TR-D71RL
Processor	Twin set of Dual Intel® Xeon® Processor E5-2600 and E5-2600 v2 product families with QPI up to 8GT/s	Twin set of Dual Intel® Xeon® Processor E5-2600 and E5-2600 v2 product families with QPI up to 8GT/s; up to 95Watt CPU
Server board	SUPER® X9DRT-HF+	SUPER●® X9DRT-HF
Chipset	Intel® C602 chipset	Intel® C602 chipset
Memory	$\frac{\text{Twin set}}{\text{Note}} \text{ of up to 1TB ECC LRDIMM, 512GB ECC RDIMM, or 128GB ECC/non-ECC UDIMM; DDR3 up to 1866MHz, in 16 DIMM slots}$	Twin set of up to 512GB ECC LRDIMM, 256GB ECC RDIMM, or 64GB ECC/non-ECC UDIMM; DDR3 up to 1866MHz, in 8 DIMM slots
Expansion Slots	Twin set of Micro low-profile PCI-E 3.0 x16	Twin set of 3 PCI-E 3.0 x8 via riser card. (2 FHHL, 1 LP)
Onboard RAID	Twin set of Intel® C602 controller with 1 SATA DOM (3Gbps) port; Twin set of LSI® 2008 6Gbps SAS2 expander; IT Mode	Intel® C602 AHCI controller for 2 SATA3 (6Gbps) ports; RAID 0,1,5,10; -DTRL: Twin set of Intel® C602 SCU controller for 1 SATA2 (3Gbps) ports; -D70RL: Twin set of LSI® 2008 controller for 6 SAS2 ports; RAID 0,1,10; -D71RL: Twin set of LSI® 2108 controller for 6 SAS2 ports; RAID 0,1,10
Networking	Twin set of Dual LAN with Intel® i350 Gigabit Ethernet controller; Optional Micro-LP card for FDR/QDR InfiniBand AOC-CIBF-m1, AOC-CIBQ-m1 or for 10G SFP+ AOC-CTG-i1S / AOC-CTG-i2S (dual port)	Twin set of Dual LAN with Intel® i350 Gigabit Ethernet controller
VGA	Twin set of Matrox® G200eW	Twin set of Matrox® G200eW
Manageability	Twin set of IPMI 2.0 + KVM with dedicated LAN, SuperDoctor®, Watch Dog	Twin set of IPMI 2.0 + KVM with dedicated LAN, SuperDoctor®, Watch Dog
Drive Bays	Twin set of 12x 2.5" hot-swap SAS2 drive bays	Twin set of 6x 3.5" hot-swap SAS2/SATA drive bays
Power Supply	1280W Redundant Platinum Level Digital high-efficiency power supplies with $I^2C\ \&\ PMBus$	500W/740W Redundant Platinum Level high efficiency power supplies
Cooling System	4x 8cm heavy duty PWM fans with air shroud with optimal fan speed control	4x 8cm heavy duty PWM fans with air shroud with optimal fan speed control.
Form Factor	2U Rackmount 438 x 88 x 679mm (17.25" x 3.47" x 26.75")	2U Rackmount 438 x 88 x 724mm (17.25" x 3.47" x 28.5")



2U Twin™

2 Nodes in 2U · Up to 6x 3.5" HDDs per Node · Up to 1TB DDR3-1866 MHz in 16 DIMMs 1280W Redundant Platinum Level Power Supplies



SYS-6027TR-D+ series
12x 3.5" SAS/SATA drives

437 x 88 x 724mm (17.2" x 3.47" x 28.5")

MODEL	SuperServer* SYS-6027TR-DTRF+	SuperServer° SYS-6027TR-D70RF+ SYS-6027TR-D71RF+
Processor	Twin set of Dual Intel® Xeon® Processor E5-2600 and E5-2600 v2 product families with QPI up to 8GT/s	Twin set of Dual Intel® Xeon® Processor E5-2600 and E5-2600 v2 product families with QPI up to 8GT/s
Server board	SUPER●® X9DRT-HF+	SUPER●® X9DRT-HF+
Chipset	Intel® C602 chipset	Intel® C602 chipset
Memory	Twin set of up to 1TB ECC LRDIMM, 512GB ECC RDIMM, or 128GB ECC/non-ECC UDIMM; DDR3 up to 1866MHz, in 16 DIMM slots	Twin set of up to 1TB ECC LRDIMM, 512GB ECC RDIMM, or 128GB ECC/non- ECC UDIMM; DDR3 up to 1866MHz, in 16 DIMM slots
Expansion Slots	Twin set of Micro low-profile PCI-E x16	Twin set of Micro low-profile PCI-E x16
Onboard RAID	Twin set of Intel® C602 SATA3/SAS2 controller with 1 SATA DOM (3Gbps) port	Twin set of Intel® C602 SATA3/SAS2 controller with 1 SATA DOM (3Gbps) port; -D70RF+: Twin set of LSI® 2008 6-port 6Gbps SAS2 controller; RAID 0,1,10 -D71RF+: Twin set of LSI® 2108 6-port 6Gbps SAS2 controller; RAID 0, 1, 5, 6, 10, 50
Networking	Twin set of Dual LAN with Intel® i350 Gigabit Ethernet controller; Optional Micro-LP card for FDR/QDR InfiniBand AOC-CIBF-m1, AOC-CIBQ-m1 or for 10G SFP+ AOC-CTG-i1S / AOC-CTG-i2S (dual port)	Twin set of Dual LAN with Intel® i350 Gigabit Ethernet controller; Optional Micro-LP card for FDR/QDR InfiniBand AOC-CIBF-m1, AOC-CIBQ-m1 or for 10G SFP+ AOC-CTG-i1S / AOC-CTG-i2S (dual port)
VGA	Twin set of Matrox® G200eW	Twin set of Matrox® G200eW
Manageability	Twin set of IPMI 2.0 + KVM with dedicated LAN, SuperDoctor®, Watch Dog	Twin set of IPMI 2.0 + KVM with dedicated LAN, SuperDoctor®, Watch Dog
Drive Bays	Twin set of 6x 3.5" hot-swap SATA drive bays	Twin set of 6x 3.5" hot-swap SAS2 drive bays
Power Supply	1280W Redundant Platinum Level Digital high-efficiency power supplies with I^2C & PMBus	1280W Redundant Platinum Level Digital high-efficiency power supplies with I ² C & PMBus
Cooling System	4x 8cm heavy duty PWM fans with air shroud with optimal fan speed control	4x 8cm heavy duty PWM fans with air shroud with optimal fan speed control
Form Factor	2U Rackmount	2U Rackmount

437 x 88 x 724mm (17.2" x 3.47" x 28.5")



2U Twin[™] 2 Nodes in 2U · Up to 12x 2.5" HDDs per Node, 1280W Redundant Platinum Level Power Supplies












SYS-2027TR-D series 24x 2.5" SAS/SATA drives

MODEL	SuperServer* SYS-2027TR-D70RF	SuperServer° SYS-2027TR-D70QRF SYS-2027TR-D70FRF
Processor	Twin set of Dual Intel® Xeon® Processor E5-2600 and E5-2600 v2 product families with QPI up to 8GT/s	Twin set of Dual Intel® Xeon® Processor E5-2600 and E5-2600 v2 product families with QPI up to 8GT/s
Server board	-D70RF: SUPER●® X9DRT-HF	-D70QRF: SUPER●® X9DRT-HIBQF -D70FRF: SUPER●® X9DRT-HIBFF
Chipset	Intel® C602 chipset	Intel® C602 chipset
Memory	Twin set of up to 512GB ECC LRDIMM, 256GB ECC RDIMM, or 64GB ECC/ non-ECC UDIMM; DDR3 up to 1866MHz, in 8 DIMM slots	Twin set of up to 512GB ECC LRDIMM, 256GB ECC RDIMM, or 64GB ECC/non-ECC UDIMM; DDR3 up to 1866MHz, in 8 DIMM slots
Expansion Slots	Twin set of 3 PCI-E 3.0 x8 via riser card (2 FHHL, 1 low-profile)	Twin set of 3 PCI-E 3.0 x8 via riser card (2 FHHL, 1 low-profile)
Onboard RAID	Twin set of Intel® C602 controller for 1 SATA DOM (3Gbps) ports Twin set of LSI® 2008 6Gbps SAS2 expander; IT Mode, 12 drives per node	Twin set of Intel® C602 controller for 1 SATA DOM (3Gbps) ports Twin set of LSI® 2008 6Gbps SAS2 expander; IT Mode, 12 drives per node
Networking	Twin set of Dual LAN with i350 Gigabit Ethernet controller	Twin set of Dual LAN with i350 Gigabit Ethernet controller -D70QRF: Twin set of Mellanox ConnectX QDR 40Gbps InfiniBand w/ QSFP connector -D70FRF: Twin set of Mellanox ConnectX FDR 56Gbps InfiniBand w/ QSFP connector
VGA	Twin set of Matrox® G200eW	Twin set of Matrox® G200eW
Manageability	Twin set of IPMI 2.0 + KVM with dedicated LAN, SuperDoctor®, Watch Dog	Twin set of IPMI 2.0 + KVM with dedicated LAN, SuperDoctor®, Watch Dog
Drive Bays	Twin set of 12x 2.5" hot-swap SAS2 drive bays	Twin set of 12x 2.5" hot-swap SAS2 drive bays
Power Supply	1280W Redundant Platinum Level Digital high-efficiency power supplies with I ² C & PMBus	1280W Redundant Platinum Level Digital high-efficiency power supplies with I ² C & PMBus
Cooling System	4x 8cm heavy duty PWM fans with air shroud with optimal fan speed control	4x 8cm heavy duty PWM fans with air shroud with optimal fan speed control
Form Factor	2U Rackmount 438 x 88 x 679mm (17.25" x 3.47" x 26.75")	2U Rackmount 438 x 88 x 679mm (17.25" x 3.47" x 26.75")



2U Twin™

2 Nodes in 2U · Up to 6x 3.5" HDDs per Node, 1280W Redundant Platinum Level Power Supplies



SYS-6027TR-D series 12x 3.5" SAS/SATA drives

MODEL	SuperServer ^o SYS-6027TR-D(T/70/71)RF	SuperServer [®] SYS-6027TR-D(T/70/71)QRF SYS-6027TR-D(T/70/71)FRF
Processor	Twin set of Dual Intel® Xeon® Processor E5-2600 and E5-2600 v2 product families with QPI up to 8GT/s	Twin set of Dual Intel® Xeon® Processor E5-2600 and E5-2600 v2 product families with QPI up to 8GT/s
Server board	-D(T/70/71)RF: SUPER●® X9DRT-HF	-D(T/70/71)QRF: SUPER●® X9DRT-HIBQF -D(T/70/71)FRF: SUPER●® X9DRT-HIBFF
Chipset	Intel® C602 chipset	Intel® C602 chipset
Memory	Twin set of up to 512GB ECC LRDIMM, 256GB ECC RDIMM, or 64GB ECC/ non-ECC UDIMM; DDR3 up to 1866MHz, in 8 DIMM slots	Twin set of up to 512GB ECC LRDIMM, 256GB ECC RDIMM, or 64GB ECC/non-ECC UDIMM; DDR3 up to 1866MHz, in 8 DIMM slots
Expansion Slots	Twin set of 3 PCI-E 3.0 x8 via riser card (2 FHHL, 1 low-profile)	Twin set of 3 PCI-E 3.0 x8 via riser card (2 FHHL, 1 low-profile)
Onboard RAID	Twin set of Intel® C602 controller for 2 SATA3 (6Gbps), 4 SATA2, and 1 SATA DOM (3Gbps) ports; RAID 0,1,5,10 -D71 SKU: Twin set of LSI® 2108 6-port 6Gbps SAS2 controller; RAID 0, 1, 5, 6, 10, 50 -D70 SKU: Twin set of LSI® 2008 6-port 6Gbps SAS2 controller; RAID 0,1,10	Twin set of Intel® C602 controller for 2 SATA3 (6Gbps), 4 SATA2, and 1 SATA DOM (3Gbps) ports; RAID 0,1,5,10 -D71 SKU: Twin set of LSI® 2108 6-port 6Gbps SAS2 controller; RAID 0, 1, 5, 6, 10, 50 -D70 SKU: Twin set of LSI® 2008 6-port 6Gbps SAS2 controller; RAID 0,1,10
Networking	Twin set of Dual LAN with Intel® i350 Gigabit Ethernet controller	Twin set of Dual LAN with Intel® i350 Gigabit Ethernet controller QRF SKU: Twin set of Mellanox ConnectX QDR 40Gbps InfiniBand w/ QSFP connector FRF SKU: Twin set of Mellanox ConnectX FDR 56Gbps InfiniBand w/ QSFP connector
VGA	Twin set of Matrox® G200eW	Twin set of Matrox® G200eW
Manageability	Twin set of IPMI 2.0 + KVM with dedicated LAN, SuperDoctor®, Watch Dog	Twin set of IPMI 2.0 + KVM with dedicated LAN, SuperDoctor®, Watch Dog
Drive Bays	Twin set of 6x 3.5" hot-swap SAS2/SATA drive bays	Twin set of 6x 3.5" hot-swap SAS2/SATA drive bays
Power Supply	1280W Redundant Platinum Level Digital high-efficiency power supplies with I ² C & PMBus	1280W Redundant Platinum Level Digital high-efficiency power supplies with I ² C & PMBus
Cooling System	4x 8cm heavy duty PWM fans with air shroud with optimal fan speed control	4x 8cm heavy duty PWM fans with air shroud with optimal fan speed control
Form Factor	2U Rackmount 437 x 88 x 724mm (17.2" x 3.47" x 28.5")	2U Rackmount 437 x 88 x 724mm (17.2" x 3.47" x 28.5")



1U Twin

2 Nodes in 1U · Up to 4x 2.5" or 2x 3.5" HDDs per Node · Up to 512GB DDR3-1866 MHz in 8 DIMMs Redundant Platinum Level Power Supplies











SYS-1027TR series 8x 2.5" Hot-swap SATA drives

MODEL	SYS-6017TR-TF SYS-6017TR-TQF SYS-6017TR-TFF	SYS-1027TR-TF SYS-1027TR-TQF SYS-1027TR-TFF
Processor	Twin set of dual Intel® Xeon® Processor E5-2600 and E5-2600 v2 product families with QPI up to 8 GT/s	Twin set of dual Intel® Xeon® Processor E5-2600 and E5-2600 v2 product families with QPI up to 8 GT/s
Server board	SUPER® X9DRT-F SUPER® X9DRT-IBQF SUPER® X9DRT-IBFF	SUPER® X9DRT-F SUPER® X9DRT-IBQF SUPER® X9DRT-IBFF
Chipset	Intel® C602J chipset	Intel® C602J chipset
Memory	Twin set of up to 512GB ECC LRDIMM, 256GB ECC RDIMM, or 64GB ECC/ non-ECC UDIMM; DDR3 up to 1866MHz, in 8 DIMM slots	Twin set of up to 512GB ECC LRDIMM, 256GB ECC RDIMM, or 64GB ECC/non-ECC UDIMM; DDR3 up to 1866MHz, in 8 DIMM slots
Expansion Slots	1 PCI-E 3.0 x16 low-profile	1 PCI-E 3.0 x16 low-profile
Onboard RAID	Twin set of Intel® C602J controller for 2 SATA3 (6Gbps), 1 SATA DOM (3Gbps) ports; RAID 0,1	Twin set of Intel® C602J controller for 2 SATA3 (6Gbps), 2 SATA2, and 1 SATA DOM (3Gbps) ports; RAID 0,1,5,10
Networking	Twin set of Intel® i350 Gigabit Ethernet controller -TQF: Twin set of Mellanox ConnectX QDR 40Gbps InfiniBand w/QSFP connector -TFF: Twin set of Mellanox ConnectX-3 FDR 56Gbps InfiniBand w/QSFP connector	Twin set of Intel® i350 Gigabit Ethernet controller TQF: Twin set of Mellanox ConnectX QDR 40Gbps InfiniBand w/QSFP connector -TFF: Twin set of Mellanox ConnectX-3 FDR 56Gbps InfiniBand w/QSFP connector
VGA	Matrox® G200eW	Matrox® G200eW
Manageability	Twin set of IPMI 2.0 + KVM with dedicated LAN, SuperDoctor®, Watch Dog	Twin set of IPMI 2.0 + KVM with dedicated LAN, SuperDoctor®, Watch Dog
Drive Bays	Twin set of 2x 3.5" hot-swap SATA HDD bays	Twin set of 4x 2.5" hot-swap SATA HDD bays
Power Supply	1280W Platinum Level Digital high-efficiency power supply with $\mbox{\ensuremath{l^2 C}}\ \&\ PMBus$	1280W Platinum Level Digital high-efficiency power supply with I ² C & PMBus
Cooling System	Twin set of 3x 4cm heavy duty counter-rotating fans with air shroud with optimal fan speed control	Twin set of 3x 4cm heavy duty counter-rotating fans with air shroud with optimal fan speed control
Form Factor	1U Rackmount 437 x 43 x705mm (17.2" x 1.7" x 27.75") * Please contact your Supermicro sales representative for additional details	1U Rackmount 437 x 43 x705mm (17.2" x 1.7" x 27.75")

We Keep IT Green

SAS 3.0 · PCI-E SSD



GPU/Xeon Phi™ Supercomputing Multi TeraFLOPS Servers/Workstations/Blades



SuperBlade® Family DatacenterBlade® TwinBlade[®]



WIO/UIO Family

3 Add-on Cards in 1U Onboard SAS 2.0 & Quad LAN, 10GbE, IB options



90x Drives in 4U



2UTwin² 4 DP Nodes in 2U 12x 2.5"/6x 3.5" HDDs in 1 Rack Unit

Double-Sided Storage®

Highest Capacity up to 72x 3.5" Hot-swap HDDs in 4U



Datacenter PUE < 1.1 °C Ambient Server Solutions



Comprehensive Server, Storage and Networking Product Lines
Optimized for IT, Datacenter, Embedded, HPC and Cloud Computing





Worldwide Headquarters:

Super Micro Computer, Inc.

980 Rock Ave.

San Jose, CA 95131, USA

Tel: +1-408-503-8000

Fax: +1-408-503-8008

E-mail: Marketing@Supermicro.com



Super Micro Computer, B.V.

Het Sterrenbeeld 28, 5215 ML, 's-Hertogenbosch, The Netherlands Tel: +31-73-640-0390 Fax: +31-73-641-6525

E-mail: Marketing@Supermicro.nl

Asia Subsidiary:

Super Micro Computer, Inc. (Taiwan Office)

3F., No.150, Jian 1st Rd., Zhonghe Dist., New Taipei City 23511, Taiwan Tel: +886-2-8226-3990 Fax: +886-2-8226-3991 E-mail: Marketing@Supermicro.com.tw

Supermicro Science & Technology Park

No.1899, Xingfeng Road, Bade City, Taoyuan County 334, Taiwan

Tel: +886-2-8226-3990 Fax: +886-2-8226-3991

E-mail: Marketing@Supermicro.com.tw

China Subsidiary:

Super Micro Computer, Inc. (Beijing Office)

Suite 1208 JiaHua Building D Shangdi, Haidian District, Beijing China 100085 Tel: +86-10-62969165 E-mail: Marketing@Supermicro.com











